23/08/2003



L'ARBRE

Modèle et Diagramme :
Christophe Boudias ;-)

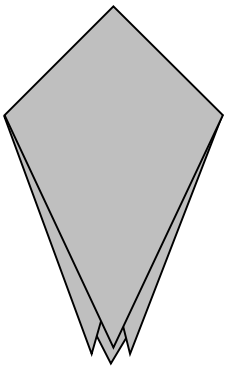

1 Base de l'oiseau

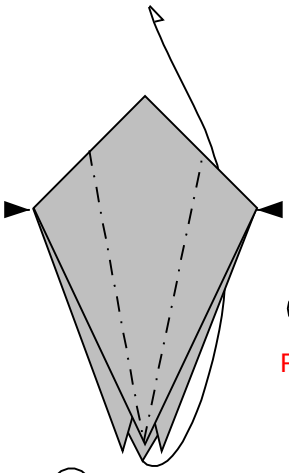

2 Sink et remonter l'aile arrière

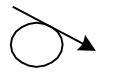

Retourner

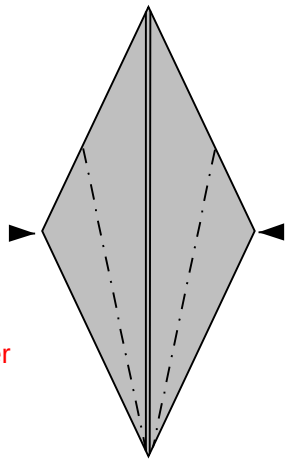

3 Sink

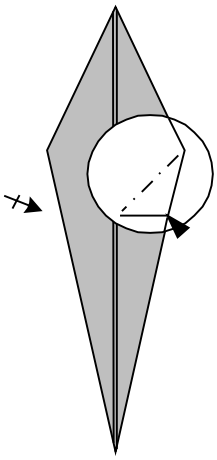

4 Pli inversé interieur

Retourner

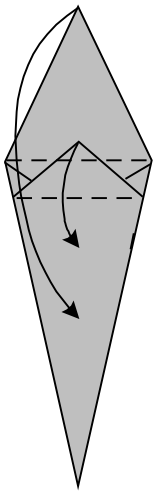

5 Abaisser les deux pointes

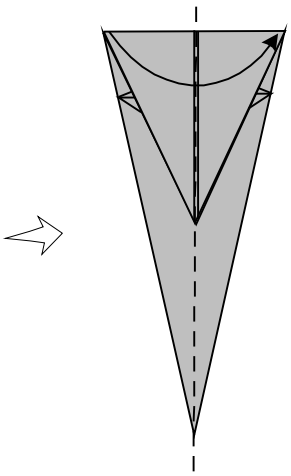

6 Plier en deux

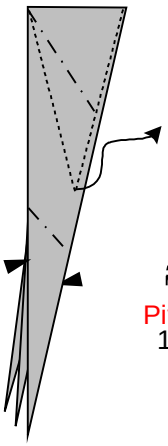

Pivoter 180°

7 Sortir la branche interieure par un pli inversé, plier les autres branches comme indiqué.

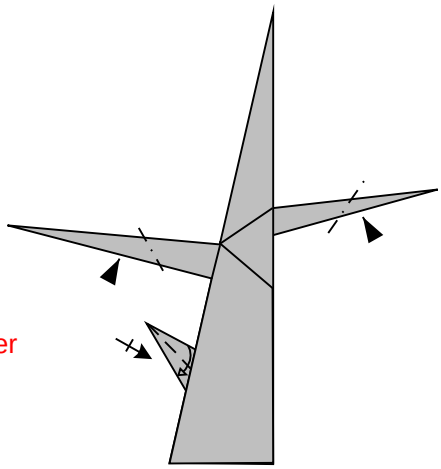

8 Affiner la petite brache, pli inversé pour les autres.

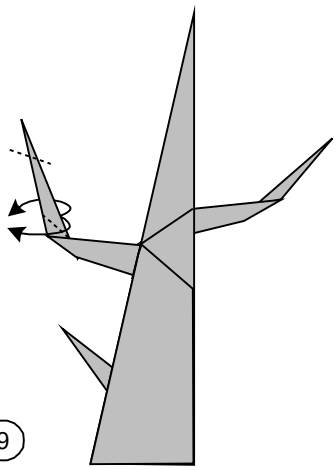

9 Pli inversé exterieur.

Retourner

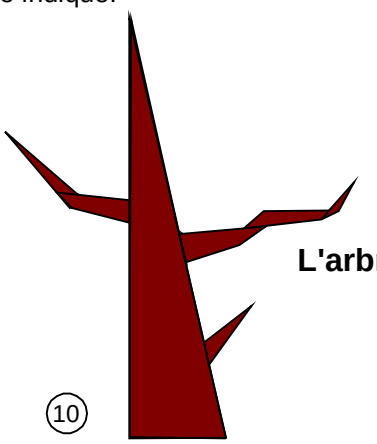

10

L'arbre est terminé !

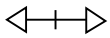

PDF created with FinePrint pdfFactory trial version www.pdffactory.com